

A NEW DIMENSION IN FLOORING

ASPECTA® ONE

A NEW DIMENSION IN FLOORING

THE NEXT CHAPTER

Introducing Aspecta[®] One, the latest range of innovative and exciting flooring designs from the specialists in LVT. With years of experience in the industry, we're committed to growing and improving the options available to our customers.

Aspecta One consists of 46 trendsetting tiles and planks, with colors to suit every type of space. Our range of embosses create authentic, eye-catching textures that enhance the natural details of the designs.

Aspecta One is joining two other incredible collections in our range: Aspecta Five and Aspecta Ten.

Discover them all at aspectaflooring.com

Declare.

Aspecta One - Luxury Vinyl Tile Metroflor Corp. / Aspecta B.V. Final Assembly: Zhangliagang, Jiangsu, China Life Expectancy: 20 Years End of Life Options: Recyclable (100%)

Ingredients: Filler: Calcium Carbonate; Polymer: PVC;

Plasticizer: Dioctyl Terephthalate (DOTP); Modifiers: 2-Propenenitrile, Polymer with 1,3-Butadiene, Methyl Methacrylate, Copolymer with Butyl Acrylate; Stabilizers: Calcium Stearate; Zinc Stearate, Lanthanum(3+) Stearate; UV Acrylic Layer: Polyurethane Foams, 1,6-Hexanediol Diacrylate, Trimethylolpropane Triacrylate (TMPTA), Dipropylene Glycol Diacrylate, Fumed Silica, Crystalline-Free, Hydroxycyclohexyl Phenyl Ketone; Pigment: Carbon Black; Inks: C.I.Pigment Red 221, Vinyl Chloride-Vinyl Acetate Copolymers

HCW-0003	EXP. 01 APR 2018	
VOC Content: N/A	VOC Emissions: CDPH Compliant	
Declaration Status	LBC Red List Free	
	LBC Compliant	
	Declared	

Aspecta^{*} proudly supports the International Living Future Institute[™] and its DeclareSM Label transparency program, which encourages manufacturers to disclose the ingredients in their products, thus allowing consumers to make informed decisions about the materials they purchase.

ASPECTA





DRYBACK

22mil (0.55mm) wear layer 46 colors

Recommended for Healthcare, Education, Hospitality, Retail and Corporate.

DRYBACK

28mil (0.7mm) wear layer 109 colors

Recommended for Healthcare, Transportation, Education, Hospitality, Retail, Light Industrial, Corporate and any area with heavy duty requirements.

CLICK-System

28mil (0.7mm) wear layer ISOCORE Technology® 34 colors

Recommended for Healthcare, Education, Hospitality, Retail and Corporate. Because of its multi-layer construction, it is especially recommended for hotels, schools, offices and renovation projects.





WOODS A RANGE OF 24 PLANKS

Caller Stranger

A MARKET AND A MARKET AND A MARKET

CANFILLERS !!

STONE & MASONRY

A RANGE OF 22 TILES

WOODS

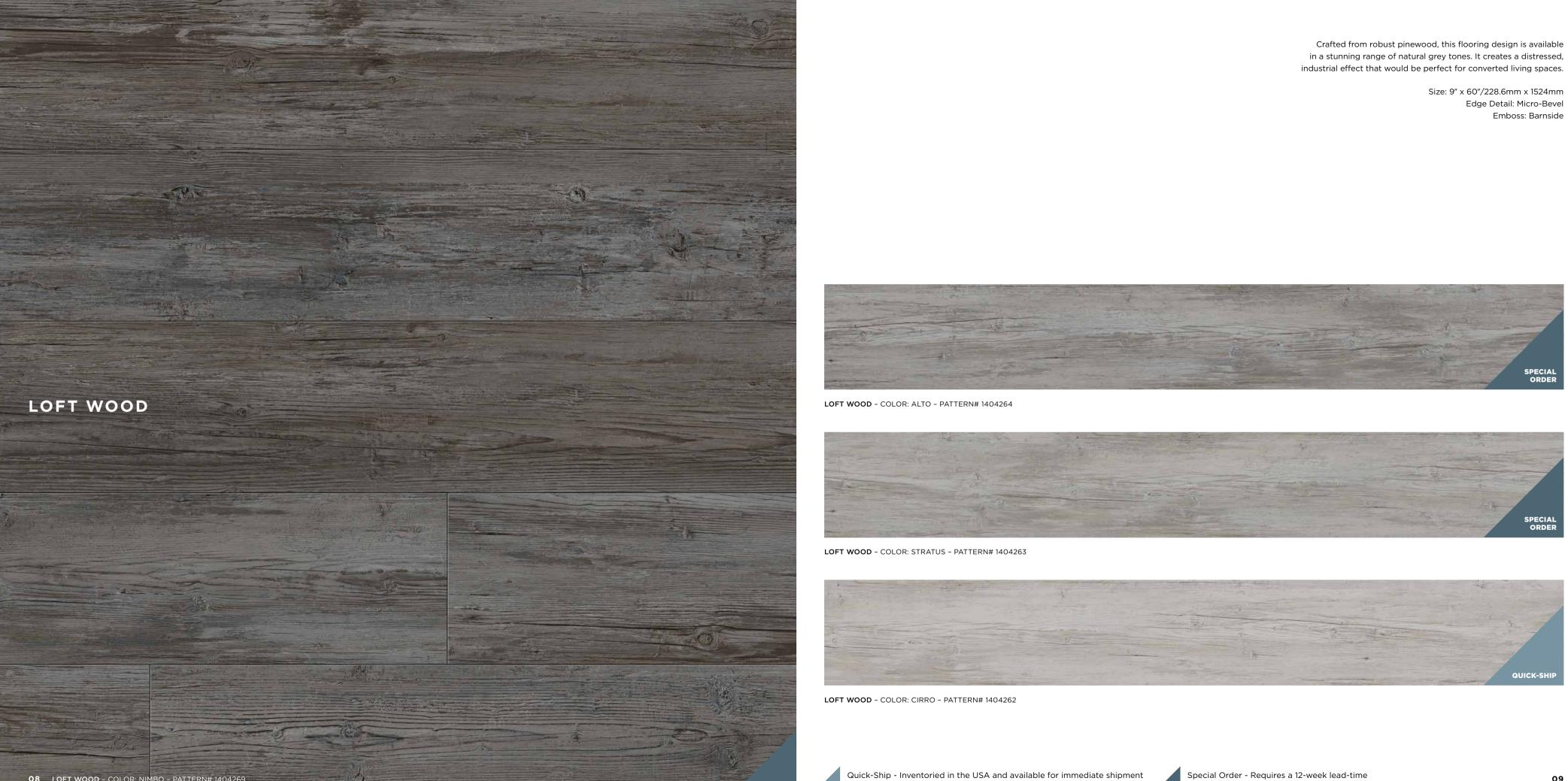
Aspecta[®] One boasts an eclectic and intriguing collection of stunning wood designs for every environment.

Our extensive range of embosses enhance the finer details of the wood grain with a soft and subtle elegance, and are matched beautifully with our full selection of inspiring colors. From bright, uplifting hues to rich, warming tones, you're sure to find a color to suit your project.

Planks are available in 9" x 60"/228.6mm x 1524mm and 7.87" x 48.11"/200mm x 1222mm for your convenience.



0



Traditionally used as a veneer or furniture wood, this cherrywood floor is a rare and unusual addition to any space. Here, we have used the raw, untreated wood to create a design with unexpected charm.

Size: 9" x 60"/228.6mm x 1524mm Edge Detail: Micro-Bevel Emboss: Natural Timber



COVENTRY - COLOR: ROCK - PATTERN# 1403726




COVENTRY - COLOR: ALDABRA - PATTERN# 1403724



COVENTRY - COLOR: SIPYRS - PATTERN# 1403721

COVENTRY



QUICK-SHIP





SHIPWRIGHT

Oak, a firm favorite across the construction and interior design industries for premium quality, is given a rustic yet modern twist. Wood imperfections along with cutting and planing marks are accentuated by a sophisticated in-register emboss.

Size: 7.87" x 48.11"/200mm x 1222mm Edge Detail: Square Emboss: In-Register



SHIPWRIGHT - COLOR: PIONEER - PATTERN# 1329418



SHIPWRIGHT - COLOR: ROSEWAY - PATTERN# 1329417



SHIPWRIGHT - COLOR: DANZIG - PATTERN# 1329411







SHIPWRIGHT - COLOR: LYNX - PATTERN# 1329416

SHIPWRIGHT - COLOR: MONARCH - PATTERN# 1329415

SHIPWRIGHT - COLOR: BOUNTY - PATTERN# 1329414

This washed wood design is reminiscent of the limed wood beams of worn, rugged agricultural barns. Authentic marks and grooves from farming tools and equipment give a stunning visual effect.

Size: 7.87" x 48.11"/200mm x 1222mm Edge Detail: Square Emboss: Barnside



WASHED WOOD - COLOR: LIGHT - PATTERN# 1326817



WASHED WOOD - COLOR: MIDNIGHT - PATTERN# 1326816



and the sale

22.2 The said

14 11 THE

からるもの

Sector 2 Art

The second subscription of the

The stand of the second second

R. 6 44

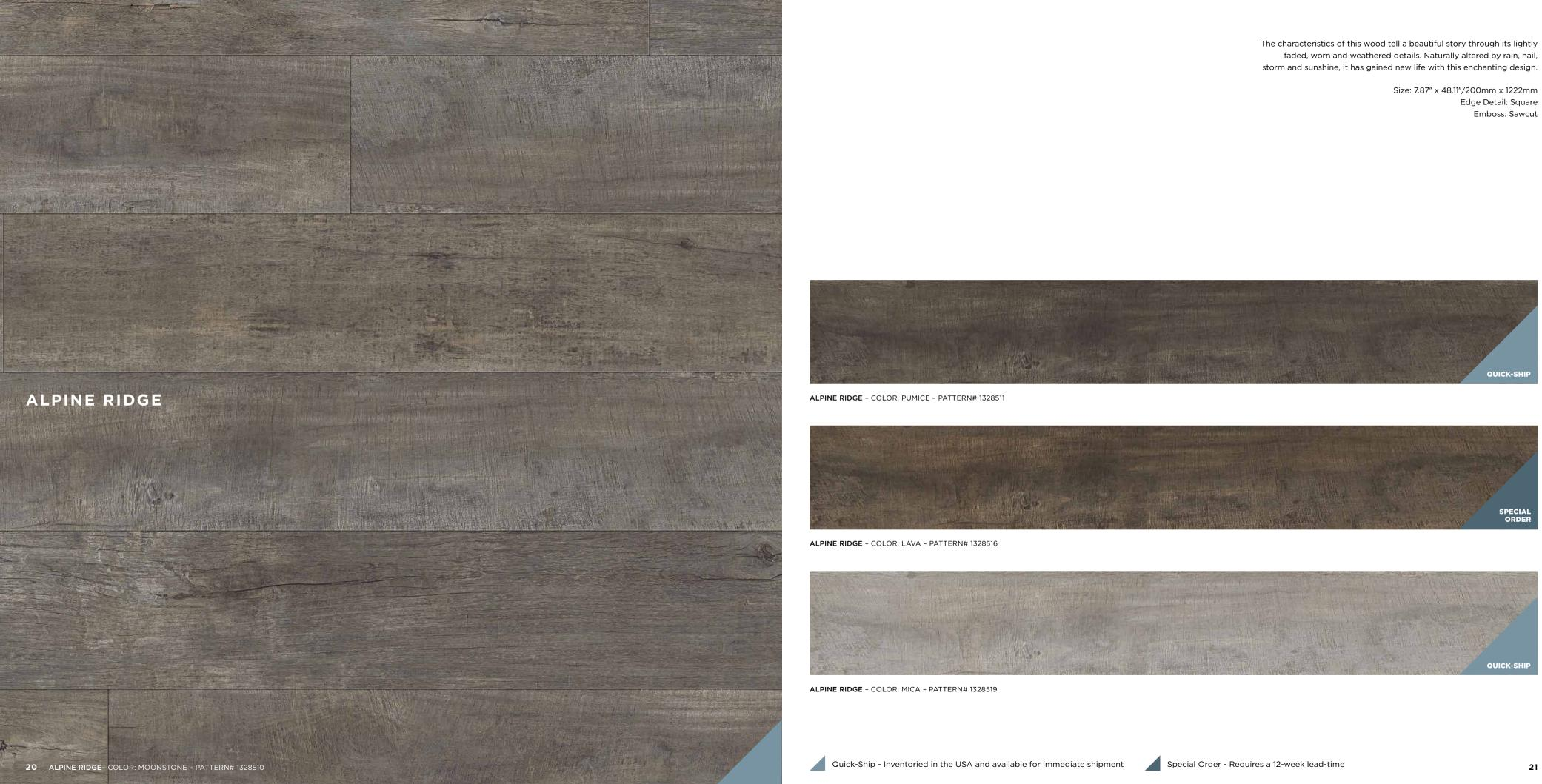
WASHED WOOD

WASHED WOOD - COLOR: ARCTIC - PATTERN# 1326819

The A State of the La Villa Leiter

SPECIAL ORDER

- 4. 3 4000



PATTERNED FLOORS

-

2.4

100

1.00

A A A



INTRODUCING NEW PATTERNED FLOORS. **BRING YOUR PROJECT** TO LIFE.

Create stunning visual effects with Aspecta's® Patterned Flooring range. This new plank size enables you to express your creativity with a choice of five alluring pattern styles to add an intriguing detail to any space.

Our Patterned Flooring comes in eight striking wood colors from the Aspecta One range, across our Shipwright, Washed Wood and Alpine Ridge collections.

The elements are available in 4" x 24"/101.6mm x 609.6mm, and can be arranged in a number of bold and interesting ways. The beveled edges on all 4 sides further emphasize the stunning pattern effect.



WASHED WOOD - COLOR: ARCTIC - PATTERN# 1126819

ALPINE RIDGE - COLOR: MOONSTONE - PATTERN# 1128510



ALPINE RIDGE - COLOR: MICA - PATTERN# 1128519



OUICK-

WASHED WOOD - COLOR: MIDNIGHT - PATTERN# 1126816



SHIPWRIGHT - COLOR: MONARCH - PATTERN# 1129415



SHIPWRIGHT - COLOR: DANZIG - PATTERN# 1129411



SHIPWRIGHT - COLOR: ROSEWAY - PATTERN# 1129417



SHIPWRIGHT - COLOR: PIONEER - PATTERN# 1129418





WICKET

DESIGN EXAMPLES FOR PATTERNED FLOORING



RANDOM STRIPE





TRIPLE HERRINGBONE

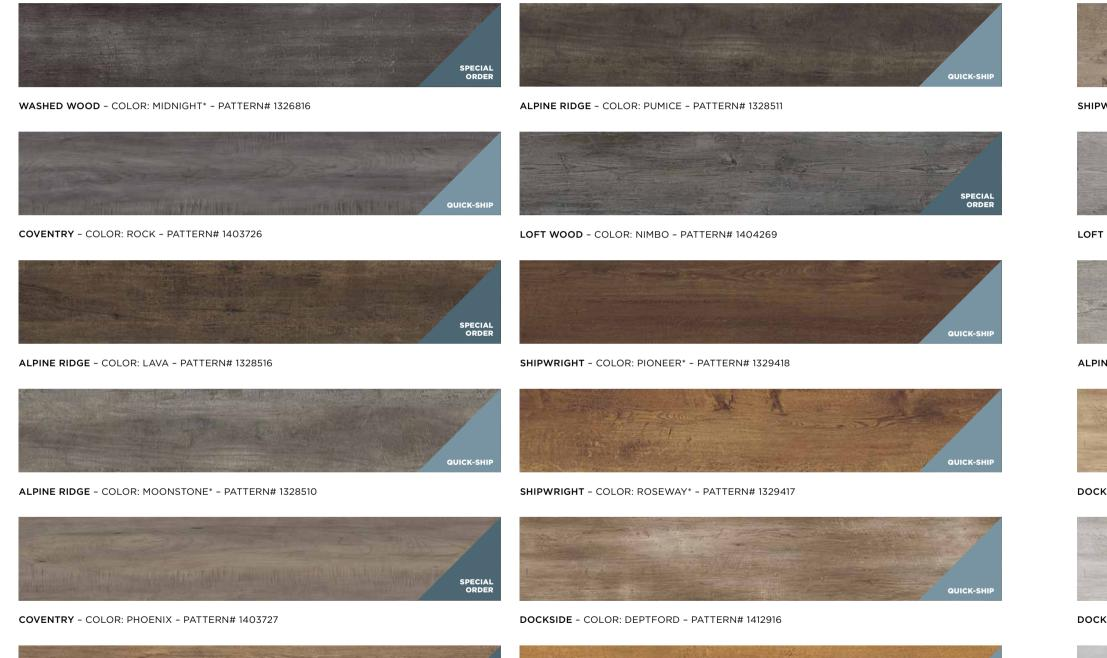


SINGLE HERRINGBONE

WOODS

Our planks boast an eclectic and intriguing collection of stunning wood designs for every environment. From bright, uplifting hues to rich, warming tones, you're sure to find a color to suit your project.

Planks are available in 9" x 60"/228.6mm x 1524mm and 7.87" x 48.11"/200mm x 1222mm for your convenience.





SHIPWRIGHT - COLOR: LYNX - PATTERN# 1329416

*Also available in Patterned Flooring. Please refer to pages 24-25 for dedicated pattern numbers and shipment details.



SHIPWRIGHT - COLOR: BOUNTY - PATTERN# 1329414





QUICK-


SPECIA



DOCKSIDE - COLOR: HAMILTON - PATTERN# 1412914



DOCKSIDE - COLOR: HALIFAX - PATTERN# 1412917



WASHED WOOD - COLOR: ARCTIC* - PATTERN# 1326819

26

SHIPWRIGHT - COLOR: MONARCH* - PATTERN# 1329415

LOFT WOOD - COLOR: STRATUS - PATTERN# 1404263







LOFT WOOD - COLOR: CIRRO - PATTERN# 1404262







Pictures are for reference only. Please order samples to experience the full color and texture.




COVENTRY - COLOR: SIPYRS - PATTERN# 1403721





This authentic, rough concrete features traces of the production process including wood imprints, drying pores and slight chalk efflorescence. The emboss, especially developed for this design, reflects and emphasizes these details in a stylishly subtle way.

> Size: 24" x 24"/609.6mm x 609.6mm Edge Detail: Square Emboss: Textured Concrete



MIDTOWN - COLOR: EMPIRE - PATTERN# 1722367



MIDTOWN - COLOR: GRACE - PATTERN# 1722360



MIDTOWN - COLOR: GRAMERCY - PATTERN# 1722361

MIDTOWN PRISM

32 MIDTOWN PRISM - COLOR: PLUM - PATTERN# 17223622




Similar to our Midtown design, this flooring consists of six on-trend colors, collected from cities all around the world. It can be used as a bold, singular color statement, or together to create a multi-colored effect.

> Size: 24" x 24"/609.6mm x 609.6mm Edge Detail: Square Emboss: Textured Concrete



MIDTOWN PRISM - COLOR: YELLOW - PATTERN# 17223619




MIDTOWN PRISM - COLOR: ORANGE - PATTERN# 17223620



MIDTOWN PRISM - COLOR: RED - PATTERN# 17223621



MIDTOWN PRISM - COLOR: BLUE - PATTERN# 17223623



MIDTOWN PRISM - COLOR: GREEN - PATTERN# 17223618

At first glance, this ancient stone effect is reminiscent of rich marble or sandstone. On closer inspection, the intricate bark details really come into view. A perfect fusion of stone and wood creates a truly unusual design.


Size: 12" x 36"/304.8mm x 914.4mm Edge Detail: Micro-Bevel Emboss: Satin



MANOR STONE - COLOR: BLENHEIM - PATTERN# 1504367



MANOR STONE - COLOR: WOBURN - PATTERN# 1504365



MANOR STONE - COLOR: HARDWICK - PATTERN# 1504369



MANOR STONE - COLOR: LYME PARK - PATTERN# 1504361



MANOR STONE - COLOR: CHATSWORTH - PATTERN# 1504362

and an entry

MANOR STONE

Anna an

MANOR STONE - COLOR: HOWARD - PATTERN# 1504364



HIGHLAND STEP - COLOR: RUADH - PATTERN# 1

-

--

on second as in 2

111 111

11 11





A ceramic flooring effect with the perfect balance of clay, quartz and oxides to create this beautifully modern design. Glaze details add a new dimension to this flooring, making it truly stand out.

> Size: 18" x 18"/457.2mm x 457.2mm Edge Detail: Micro-Bevel Emboss: Satin



HIGHLAND STEP - COLOR: DUBH - PATTERN# 1912171



HIGHLAND STEP - COLOR: RUADH - PATTERN# 1912179



HIGHLAND STEP - COLOR: LIATH - PATTERN# 1912172

STONE & MASONRY

Our beautiful collection of Stone and Masonry designs are available in a captivating range of colors and embosses, created using inspiration from all over the world.

Our Stone and Masonry designs are available in three sizes: 24" x 24"/609.6mm x 609.6mm 18" x 18"/457.2mm x 457.2mm 12" x 36"/304.8mm x 914.4mm




MANOR STONE - COLOR: BLENHEIM - PATTERN# 1504367



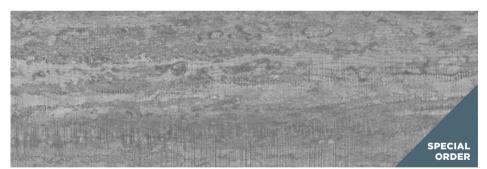
MANOR STONE - COLOR: HOWARD - PATTERN# 1504364



MANOR STONE - COLOR: WOBURN - PATTERN# 1504365



MANOR STONE - COLOR: LYME PARK - PATTERN# 1504361



MANOR STONE - COLOR: HARDWICK - PATTERN# 1504369



MANOR STONE - COLOR: CHATSWORTH - PATTERN# 1504362



HIGHLAND STEP - COLOR: DUBH -PATTERN# 1912171



HIGHLAND STEP - COLOR: RUADH -PATTERN# 1912179



MIDTOWN - COLOR: FLATIRON -PATTERN# 1722362



MIDTOWN PRISM - COLOR: PLUM -PATTERN# 17223622











MIDTOWN - COLOR: ROCKEFELLER -PATTERN# 1722369



MIDTOWN - COLOR: BROWNSTONE -PATTERN# 1722364



MIDTOWN - COLOR: GRAMERCY -PATTERN# 1722361



MIDTOWN PRISM - COLOR: RED -PATTERN# 17223621



HIGHLAND STEP - COLOR: DONN -PATTERN# 1912175



MIDTOWN - COLOR: GRACE -PATTERN# 1722360



MIDTOWN PRISM - COLOR: BLUE -PATTERN# 17223623




MIDTOWN PRISM - COLOR: ORANGE -PATTERN# 17223620



MIDTOWN - COLOR: EMPIRE -PATTERN# 1722367



HIGHLAND STEP - COLOR: LIATH -PATTERN# 1912172



MIDTOWN PRISM - COLOR: GREEN -PATTERN# 17223618



MIDTOWN PRISM - COLOR: YELLOW -PATTERN# 17223619

EMBOSS

Discover Aspecta[®] One's beautiful collection of in-register and specially designed Wood embosses. The Tile collection boasts an exclusive range of embossing techniques – Textured Concrete and Satin.


WOODS




BARNSIDE - The relief-like surface image of barnside reflects natural aged wooden planks and gives rustic wood interiors a truly authentic finish.



IN-REGISTER – This beautiful oak is straight-grown and virtually knotless, with only slight imperfections as well as cutting and planing marks reflected in its surface.




NATURAL TIMBER - The richly varied pore course of minimally treated precious wood gives natural timber its unique, unpretentious earthy finish.




SAWCUT - Unplaned and unpolished, sawcut is construction timber cut directly from tree trunks, with sawing marks and sawdust intact. This gives this wood unmatched character and authenticity.

STONE AND MASONRY



TEXTURED CONCRETE – With its rough texture, this freshly dried industrial concrete shows traces of the preparation process, such as drying pores and the beat trace of smoothing tools. Perfect for adding an industrial feel to any setting.



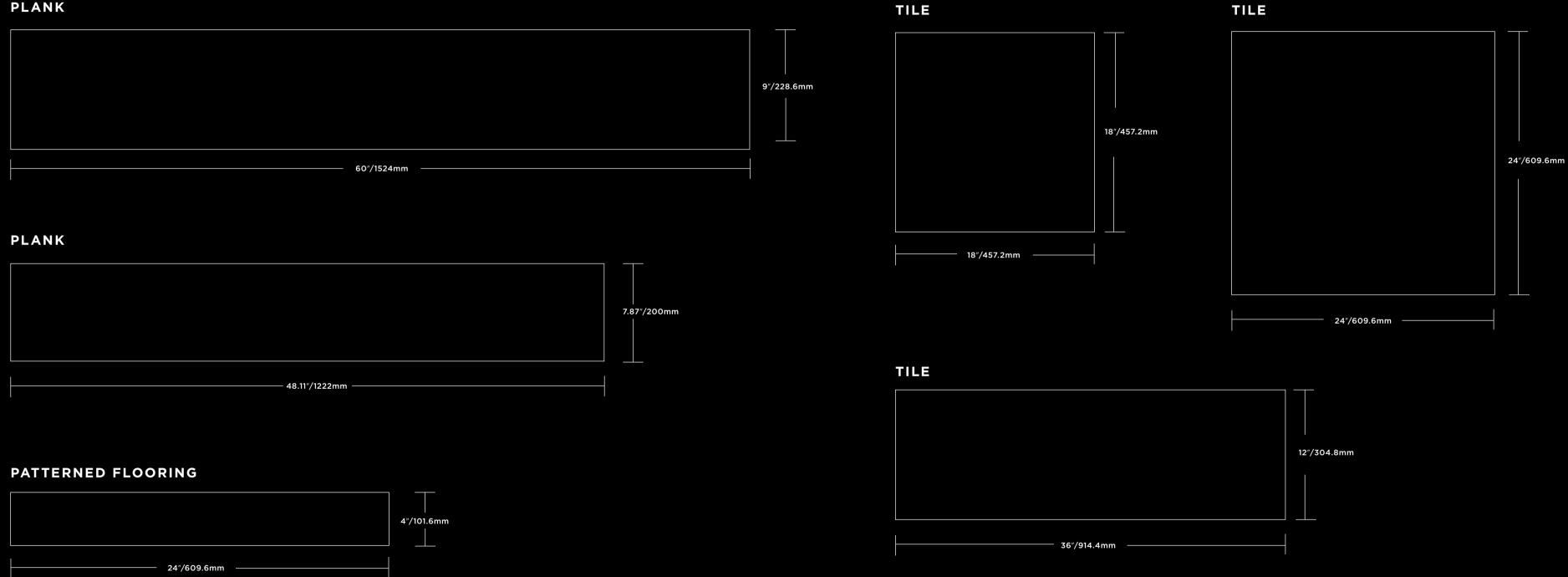
SATIN - The regular, subtle fine structure creates the noble tile image of Satin and gives a stunning, natural light refraction.

TECHNICAL DETAILS

Aspecta® One Planks and Tiles are available in a wide range of sizes:

PLANK





TECHNICAL DETAILS

PHYSICAL PROPERTIES & PACKAGING - PLANK (DRYBACK - 0.098" GAUGE / 22MIL WEAR LAYER)

Size	4" × 24"	7.87" x 48.11"	9" x 60"
	(101.6mm x 609.6mm)	(200mm x 1222mm)	(228.6mm x 1524mm)
Construction	Solid Vinyl Tile/LVT	Solid Vinyl Tile/LVT	Solid Vinyl Tile/LVT
Use	Commercial	Commercial	Commercial
Wear Layer	22 mil (0.55mm)	22 mil (0.55mm)	22 mil (0.55mm)
Edge Detail	Micro-Bevel Edge	Square Edge	Micro-Bevel Edge
Finish	Urethane Coating with Ceramic Bead Particles	Urethane Coating with Ceramic Bead Particles	Urethane Coating with Ceramic Bead Particles
Gauge	0.098" (2.5mm)	0.098" (2.5mm)	0.098" (2.5mm)
Pieces/Carton	36	12	10
Coverage/Piece	²⁄₃ Sq.Ft. (0.0619 Sq.M.)	2.63 Sq.Ft. (0.244 Sq.M.)	3.75 Sq.Ft. (0.348 Sq.M.)
Coverage/Carton	24 Sq.Ft. (2.23 Sq.M.)	31.56 Sq.Ft. (2.93 Sq.M.)	37.5 Sq.Ft. (3.48 Sq.M.)
Coverage/Pallet	48 Cartons/Pallet (1,152 Sq.Ft./107.04 Sq.M.)	40 Cartons/Pallet (1,262.4 Sq.Ft./117.2 Sq.M.)	60 Cartons/Pallet (2,250 Sq.Ft./208.8 Sq.M.)
Coverage/Container	39 Pallets/Container (44,928 Sq.Ft./4,174.56 Sq.M)	36 Pallets/Container (45,446 Sq.Ft./4,219.2 Sq.M.)	20 Pallets/Container (45,000 Sq.Ft./4,176 Sq.M.)
Aspecta [®] One Limited Commercial Warranty ¹	Material: 20 Years (100%) Labor: 10 Years (Pro-Rated)	Material: 20 Years (100%) Labor: 10 Years (Pro-Rated)	Material: 20 Years (100%) Labor: 10 Years (Pro-Rated)

PHYSICAL PROPERTIES & PACKAGING - TILE (DRYBACK - 0.098" GAUGE / 22MIL WEAR LAYER)

12" x 36"	18″ x 18″	24" x 24"
(304.8mm x 914.4mm)	(457.2mm x 457.2mm)	(609.6mm x 609.6mm)
Solid Vinyl Tile/LVT	Solid Vinyl Tile/LVT	Solid Vinyl Tile/LVT
Commercial	Commercial	Commercial
22 mil (0.55mm)	22 mil (0.55mm)	22 mil (0.55mm)
Micro-Bevel Edge	Micro-Bevel Edge	Square Edge
Urethane Coating with	Urethane Coating with	Urethane Coating with
Ceramic Bead Particles	Ceramic Bead Particles	Ceramic Bead Particles
0.098" (2.5mm)	0.098″ (2.5mm)	0.098″ (2.5mm)
12	16	9
3 Sq.Ft. (0.278 Sq.M.)	2.25 Sq.Ft. (0.209 Sq.M.)	4 Sq.Ft. (0.371 Sq.M.)
36 Sq.Ft. (3.34 Sq.M.)	36 Sq.Ft. (3.34 Sq.M.)	36 Sq.Ft. (3.34 Sq.M.)
45 Cartons/Pallet	48 Cartons/Pallet	20 Cartons/Pallet
(1,620 Sq.Ft./150.3 Sq.M.)	(1,728 Sq.Ft./160.32 Sq.M.)	(720 Sq.Ft./66.8 Sq.M.)
28 Pallets/Container	26 Pallets/Container	61 Pallets/Container
(45,360 Sq.Ft./4,208.4 Sq.M.)	(44,928 Sq.Ft./4,168.32 Sq.M.)	(43,920 Sq.Ft./4,074.8 Sq.M.)
Material: 20 Years (100%)	Material: 20 Years (100%)	Material: 20 Years (100%)
Labor: 10 Years (Pro-Rated)	Labor: 10 Years (Pro-Rated)	Labor: 10 Years (Pro-Rated)
	(304.8mm x 914.4mm) Solid Vinyl Tile/LVT Commercial 22 mil (0.55mm) Micro-Bevel Edge Urethane Coating with Ceramic Bead Particles 0.098" (2.5mm) 12 3 Sq.Ft. (0.278 Sq.M.) 36 Sq.Ft. (3.34 Sq.M.) 36 Sq.Ft. (3.34 Sq.M.) 45 Cartons/Pallet (1.620 Sq.Ft./150.3 Sq.M.) 28 Pallets/Container (45,360 Sq.Ft./4,208.4 Sq.M.) Material: 20 Years (100%)	(304.8mm x 914.4mm) (457.2mm x 457.2mm) Solid Vinyl Tile/LVT Solid Vinyl Tile/LVT Commercial Commercial 22 mil (0.55mm) 22 mil (0.55mm) Micro-Bevel Edge Micro-Bevel Edge Urethane Coating with Urethane Coating with Ceramic Bead Particles 0.098" (2.5mm) 12 16 3 Sq.Ft. (0.278 Sq.M.) 2.25 Sq.Ft. (0.209 Sq.M.) 36 Sq.Ft. (3.34 Sq.M.) 36 Sq.Ft. (3.34 Sq.M.) 45 Cartons/Pallet 48 Cartons/Pallet (1,620 Sq.Ft./150.3 Sq.M.) (1.728 Sq.Ft./160.32 Sq.M.) 28 Pallets/Container 26 Pallets/Container (45,360 Sq.Ft./4,208.4 Sq.M.) Material: 20 Years (100%)

Standard	Description	Requirements	Results	
ASTM F1700	Classification	Refer to Standard	Class III, Type B	
ASTM F386	Thickness	±0.005"	Passes Requirements	
ASTM F410	Wear Layer Thickness	Commercial Classification: ≥20mil (0.5mm)	Passes Requirements	
ASTM F2421/	Size & Squareness	Size: ±0.016″/Linear Foot;	Passes Requirements	
ASTM F2055		Squareness: ≤0.010″		
ASTM F1914	Residual Indentation	Average <8% Maximum - Any Sample ≤10%	Surpasses Requirements	
ASTM F137	Flexibility	No cracks/breaks (1"/25.4mm Mandrel) Surpasses Requirements		
ASTM F2199	Dimensional Stability	≤0.020″/Linear Foot	Surpasses Requirements	
ASTM F925	Chemical Resistance	No more than "Slight Change"	Passes Requirements	
ASTM F1514	Resistance to Heat	Average & Max \triangle E <8.0	Surpasses Requirements	
ASTM F1515	Resistance to Light	Average & Max ∆E <8.0	Surpasses Requirements	

Standard Description		Requirements	Results
ASTM E648	Radiant Panel (Critical Radiant Flux)	Class I: ≥ 0.45 W/cm²	Passes Requirements
ASTM E662	Smoke Density	Flaming & Non-Flaming ≤ 450	Passes Requirements
CAN/ULC	Surface Burning	Use dependent	Flame Spread Rating (FSR): ≤15
S102.2-10 ²	Characteristics, Canada		Smoke Developed Class. (SDC): ≤150
CDPH/EHLB Standard v1.2 VOCs/TVOCs, Formaldehyde		Refer to Standard	Passes Requirements
ASTM F963	STM F963 Heavy Metals		Passes Requirements
ASTM D7823/CPSC-CH-C1001-09.3 Pthalates		Refer to CPSIA ³	Passes Requirements
ASTM D2047 Coefficient of Friction / Slip Resistance		N/A	≥0.6 (Dry)
ASTM F970	STM F970 Static Load		Passes Requirements
SIM Test	Static Load Limit	Test to Limit (±0.005")	≥1,000 lbs.
ASTM D4060 Abrasion Resistance		N/A	≥20,000 cycles (Varies with emboss)

Standard

ASTM E90 & ASTM E413

ASTM E492 & ASTM E989

ASTM E2179 & ASTM E989

FOOTNOTES

46

NORTH AMERICAN STANDARDS - MANUFACTURING & USAGE (ASTM F1700)

NORTH AMERICAN STANDARDS - SAFETY & PERFORMANCE

NORTH AMERICAN STANDARDS – SOUND

	Description	Product(s) Tested	Assembly	IBC Requirements⁴	Results
	Airborne Sound Transmission Loss of Building Partitions and Elements (STC/Sound Transmissions Class)	Aspecta® One + Prevail® GDP	6" Concrete Slab	STC ≥50	STC 51 (Surpasses Requirements)
			6" Concrete Slab + Drop-Ceiling	STC ≥50	STC 61 (Surpasses Requirements)
Flo	mpact Sound Transmission Through Floor-Ceiling Assemblies (IIC/Impact Insulation Class)	Aspecta® One + Prevail® GDP	6" Concrete Slab	IIC ≥50	IIC 50 (Passes Requirements)
			6" Concrete Slab + Drop-Ceiling	IIC ≥50	IIC 70 (Surpasses Requirements)
Re	Effectiveness of Floor Coverings in Reducing Impact Sound Transmission [△IIC / △Impact Insulation Class)	Aspecta® One + Prevail® GDP	6" Concrete Slab	N/A	∆IIC 21
		Aspecta® One	6" Concrete Slab	N/A	∆IIC 14

 Aspecta* One Limited Commercial Warranty: Please see full terms and conditions of our warranties at www.aspectaflooring.com
 CAN/ULC S102.2-10: Results obtained when installed with Prevail* 4000 2-Part Epoxy Adhesive or with Prevail* 6000 PSA (Pressure Sensitive Adhesive) 3) CPSIA: Consumer Product Safety Improvement Act
4) IBC: International Building Code



ERME Office: ASPECTA BV Argon 37a 4751XC Oud Gastel The Netherlands Tel: +31 (0) 88 1662500 info@aspectaflooring.com USA Office: ASPECTA US 15 Oakwood Ave. Norwalk, CT 06850 USA Tel +01 (855) 4007732 info@aspectaflooring.com APAC Office: ASPECTA APAC P/L C/- BDO Level 14, 140 William St. Melbourne, 3000. Vic Australia Tel: +61 (0) 41 2368067 info@aspectaflooring.com

ASPECTAFLOORING.COM